

## INSTALLATION, OPERATION & MAINTENANCE INSTRUCTIONS

1455 Kleppe Lane \*Sparks, NV 89431-6467 \*(775) 359-4712 \*Fax (775) 359-7424

HAWS AG \*Bachweg 3 \*CH-3401 Burgdorf \* Switzerland

Haws Mfg. Pte Lt. \*2A Sungei Kadet Drive \*Singapore 729554

Avlis-Avenido Senador, Testonio Vilela \*505 Jardim Aeroporto \* Itu, S.P. 13304-550 \*Brasil E-mail: haws@hawsco.com \* website: www.hawsco.com

No. 2080191(6)

#### Model 8901B Hose Spray

NOTE TO INSTALLER: Please leave this information with the Maintenance Department.

#### LIMITED WARRANTY

HAWS® warrants that all of its products are guaranteed against defective material or poor workmanship for a period of **one year from date of shipment**. HAWS liability under this warranty shall be discharged by furnishing without charge F.O.B. HAWS Factory any goods, or part thereof, which shall appear to the Company upon inspection to be of defective material or not of first class workmanship, provided that claim is made in writing to company within a reasonable period after receipt of the product. Where claims for defects are made, the defective part or parts shall be delivered to the Company, prepaid, for inspection. HAWS will not be liable for the cost of repairs, alterations or replacements, or for any expense connected therewith made by the owner or his agents, except upon written authority from HAWS, Sparks, Nevada. HAWS will not be liable for any damages caused by defective materials or poor workmanship, except for replacements, as provided above. Buyer agrees that Haws has made no other warranties either expressed or implied in addition to those above stated, except that of title with respect to any of the products or equipment sold hereunder and that HAWS shall not be liable for general, special, or consequential damages claimed to arise under the contract of sale.

The emergency equipment manufactured by HAWS is warranted to function if installation and maintenance instructions provided are adhered to. The units also must be used for the purpose, which they were intended. This product is intended to supplement first-aid treatment. Due to widely varying conditions HAWS cannot guarantee that the use of this emergency equipment will prevent serious injury or the aggravation of existing or prior injuries.

NO OTHER WARRANTIES EXPRESSED OR IMPLIED ARE AUTHORIZED, PROVIDED OR GIVEN BY HAWS.

SHOULD YOU EXPERIENCE DIFFICULTY WITH THE INSTALLATION OF THIS MODEL, PLEASE CALL:

1-800-766-5612

FOR PARTS CALL:

1-800-758-9378

(U.S.A. AND CANADA ONLY) MONDAY-THURSDAY: 6:00 A.M. – 4:00 P.M. PST FRIDAY: 6:00 A.M – 1:00 P.M. PST

01/07 Model 8901B Page 1 of 4

**LOCATION OF UNIT**: The Model 8901B Hose Spray should be installed in close proximity to potential accident areas. It should be clearly identified free from obstructions and easy to access.

**SUPPLY LINE:** The minimum recommended line size is 1/2" IPS with 30-90 psi (2-6 ATM) pressure. Where sediment or mineral content is a problem, an inlet filter is recommended.

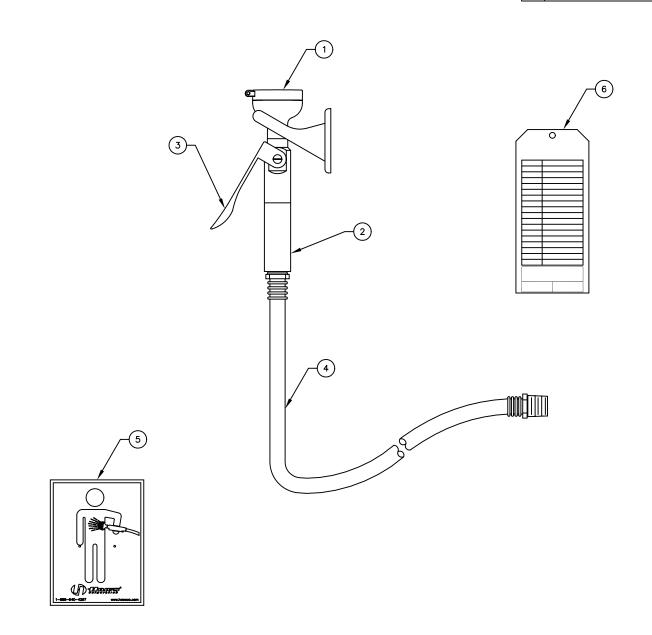
**PLUMBING CONNECTIONS:** Inlet supply is male 1/2" IPS.

TROUBLESHOOTING						
PROBLEM			REPAIR CHECKLIST			
1.	No flow.	1.	a.	Check the main shut-off valve.		
2.	Insufficient water flow.	2.	a.	Verify minimum 30 psi (2 ATM) flowing supply line pressure.		
			b	Probable clogging of flow control due to inadequate line flushing. Disassemble eyewash to gain access and clean rubber flow control.		
			C.	Unscrew eye/face wash head cap off to gain access to the buffer and clean it.		
3.	Valve leaks in shut-off position.	3.		Refer to installation drawing. Clean valve washer and seat thoroughly, then reassemble the valve. If valve still leaks, contact HAWS and purchase VRKSP248 to repair valve.		

01/07 Model 8901B Page 2 of 4

### PARTS BREAKDOWN

ITEM	DESCRIPTION						
1	EYE/FACE WASH HEAD 000297480 SP37.4 FLOW CONTROL						
2							
3	SP248 VALVE ASSEMBLY						
4 SP140 HOSE ASSEMBLY							
5	SP176 HOSE SPRAY SIGN SP170 TEST TAG						
6							
7	_						
_	VRKSP248 VALVE REPAIR KIT						

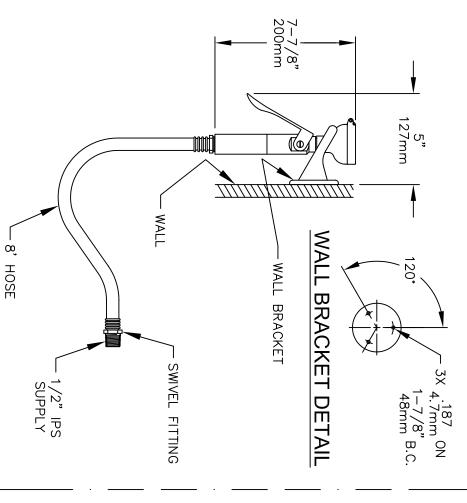


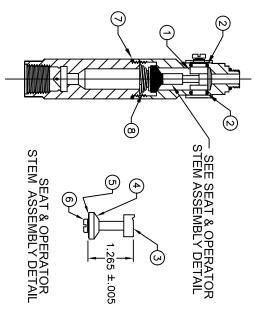
WHEN ORDERING **PARTS PLEASE SPECIFY YOUR MODEL NUMBER** 

DATE: 03/17/93 CHECK 8901B EYE/FACE WASH BODY SPRAY 0002080191 DRAWING TYPE:
PARTS BREAKDOWN DRAWING NUMBER:

11510C00

REV.





CLEAN VALVE SEAT AND WASHER THOROUGHLY, LUBRICATE 'O' RING WITH 'O' RING LUBE BEFORE REASSEMBLING.

SPRING	1	0
O' RING	_	0
SCREW	1	0
HOLDER WASHER	1	<u></u>
SEAT WASHER	1	•
OPERATOR STEM	1	3
'O' RING FOR CAM	2	2
CAM OPERATOR	1	0
DESCRIPTION	<b>YTITNAUQ</b>	ITEM NO.

# VALVE REPAIR DETAIL

EOR NO.		
34		
REVISED PER BY:		
39	٠	
3	3	
×	Haw	
IODEL(S):	:2	
છ	: <b>(</b>	
	<b>°</b> (1	
	` ■	
	INFO FA) Phoi Haws A Haws Mfg F e-mail: H	
	Phone Haws Ag laws Mfg Pt e-mail: Ha	
	FAX Thone To Ag Tig Pt Har	
	□ <b>~</b> • ~ ~ . ^ `	

©2006 Haws Corporation - All Rights Reserved HAWS® and other trademarks used in these materials are the exclusive property of Haws Corporation

| ORL | SCALE | 1:4 | DRAWNG TIPE INSTALLATION/FAXBACK | SCALE | 1:4 | DRAWNG TIPE INSTALLATION/FAXBACK | SCALE | 1:5 | DRAWNG TIPE INSTALLATION/FAXBACK | SCALE | SC : 1-888-FAX-HAWS (1-888-329-4297)
1455 Kleppe Ln, Sporks NV, 89431
e: 775-359-4712 Fax: 775-359-7424
g Bachweg 3 CH-3401 Burgdorf Switzerland
te Ltd 74 Sungei Kadut Loop Singapore 729531
wws@hawsco.com website: www.hawsco.com 0002080191.D

DWG. NO. 09421A00