

S19-2100 & S19-2200

Emergency Fixture Thermostatic Mixing Valves

- Meets ANSI Z358.1-2004
- Reliable liquid-filled thermostat with 10 year warranty
- Integral strainer checkstops on inlets
- · Adjustable set point within temperature range
- Accurate temperature control to within ±3° F
- Built-in cold water bypass, assuring cold flow
- · Positive shutoff of hot supply when cold supply is lost
- Easy installation and serviceability
- · Dirt and lime resistant
- · Dial thermometer
- · Factory assembled and tested
- · Universal mounting capability
- · Cabinet Features
 - 18 gauge body & door
 - Left hand hinge
 - Cylinder Lock
 - Inlet/outlet knock out holes for mounting flexibility
 - Stainless steel or baked white enamel finishes
 - Surface mounted or recessed style

Valve Specifications

Maximum Operating Pressure

125 PSI (860 kPA)

Maximum Inlet Temperature

180° F (82° C)

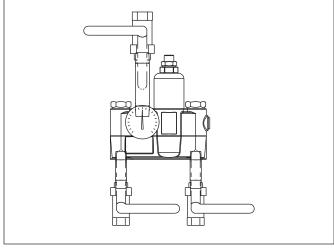
Recommended Inlet Temperature

120° F (49° C) – 140° F (60° C)

Temper	ature Range	Set Point
Std.	65° F (18° C) to 95° F (35° C)	85° F (29° C)

Flow Capacities - GPM (L/Min)

Model	Min.			Pressure	Drop – I	PSI (Bar)		
	Flow	5 (.5)	10 (1.0)	15 (1.5)	20 (2.0)	30 (2.5)	45 (3.0)	60 (4.0)
\$19-2100 2.0 (5.5)		14.0 (63.0)	20.0 (92.0)	24.5 (115.0)	29.0 (135.0)	36.0 (150.0)	44.0 (163.0)	50.0 (186.0)
Cold Bypas	s Only	8.0 (36.0)	11.5 (52.0)	14.0 (63.0)	16.5 (74.0)	20.0 (83.0)	24.5 (91.0)	28.0 (103.0)
\$19-2200	\$19-2200 2.0 (7.5)		36.0 (170.0)	46.0 (215.0)	54.0 (250.0)	67.0 (280.0)	83.0 (310.0)	95.0 (355.0)
Cold Bypas	s Only	15.0 (69.0)	22.0 (107.0)	29.0 (135.0)	34.0 (160.0)	43.0 (180.0)	52.0 (193.0)	60.0 (222.0)



Models (Must select one)									
Model	Description								
□ S19-2100	EFX25-Thermostatic Mixing Valve								
□ S19-2200	EFX60-Thermostatic Mixing Valve								

Optional Selections								
Finish	Chrome Plated							
Piped Assembly								
□ P □ N	Piped Assembly with Inlet and Outlet Shutoff Piped Assembly only							
Cabinets								
□ SS	Surface Mount Stainless Steel							
□ RS	Recessed Stainless Steel							
□ SE	Surface Mount White Enamel							
□ RE □ W	Recessed White Enamel Plexi-glass Window in Door							

Sample Specification

Emergency fixture water mixing valve shall consist of liquid-filled thermal motor and a piston control mechanism with positive shutoff of hot water when cold water supply is lost to prevent scalding. In addition, the valve shall allow cold flow in the event of loss or interruption of the hot water supply or thermostat failure. The valve shall control outlet temperature over a wide flow range and will be suitable for drench shower and/or eyewash applications. Temperature adjustment will be vandal resistant.

Engineer's Approval_____

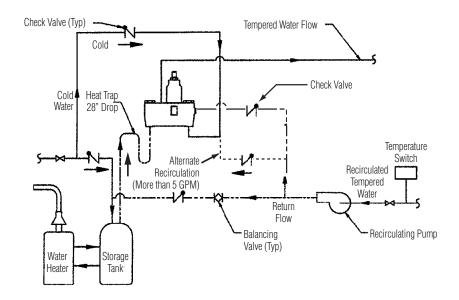
Consult local and national codes: conformity and compliance to local and national codes is the responsibility of the installer.

Plumbing Fixtures Document No. 5900 Page 1 of 4
This information is subject to change without formal notice.
10/10/2007

© 2007 Bradley Corporation P.O. Box 309, Menomonee Falls, WI 53052-0309 Phone: 1-800-BRADLEY Fax: 262-253-4161 www.bradleycorp.com

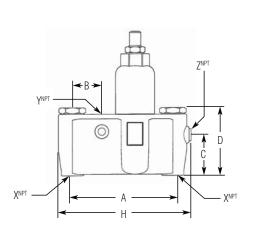
Emergency Fixture Thermostatic Mixing Valves

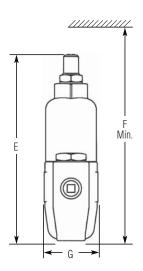
Recirculation Diagram



Dimensions - Inches (mm)

Model	A	В	C	D	E	F	G	Н	X ^{NPT}	ү мрт	Z ^{NPT}
\$19-2100	7 (178)	2 (51)	3-1/4 (84)	4-3/4 (119)	8 (203)	14 (356)	3-1/8 (79)	9-1/4 (234)	3/4	1	3/4
\$19-2200	8-3/4 (224)	2-1/2 (64)	3-1/2 (89)	5-1/4 (135)	12-1/4 (312)	19 (483)	3-5/8 (91)	11-3/8 (290)	1	1-1/4	3/4





Consult local and national codes: conformity and compliance to local and national codes is the responsibility of the installer.

Plumbing Fixtures Document No. 5900 Page 2 of 4
This information is subject to change without formal notice. 10/10/2007

© 2007 Bradley Corporation P.O. Box 309, Menomonee Falls, WI 53052-0309 Phone: 1-800-BRADLEY Fax: 262-253-4161 www.bradleycorp.com

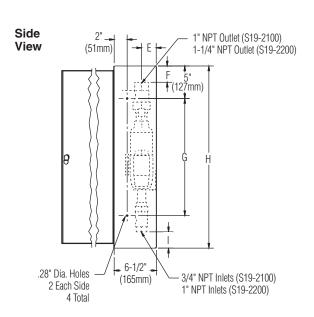


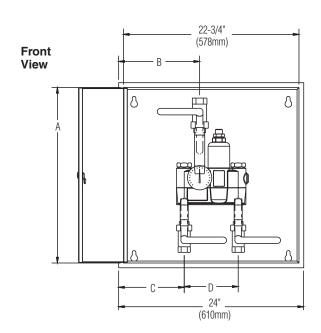
S19-2100 & S19-2200

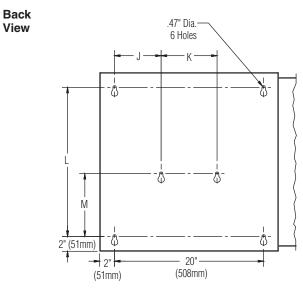
Emergency Fixture Thermostatic Mixing Valves

Dimensions — Surface Mounted Inches (mm)

Model	Α	В	C	D	E	F	G	Н	I	J	K	L	М
\$19-2100	22-3/4	10-1/2	8-1/2	7	2	2	14	24	2	6-1/4	7-1/2	20	8-7/16
	(578)	(267)	(216)	(178)	(51)	(51)	(356)	(610)	(51)	(159)	(191)	(508)	(214)
\$19-2200	26-3/4	10-3/16	7-5/8	8-3/4	2-1/4	2-1/2	18	28	2-1/2	5-1/8	9-3/4	24	9-3/16
	(679)	(259)	(194)	(222)	(57)	(64)	(457)	(711)	(64)	(130)	(248)	(610)	(233)







Consult local and national codes: conformity and compliance to local and national codes is the responsibility of the installer.

Plumbing Fixtures Document No. 5900 Page 3 of 4
This information is subject to change without formal notice. 10/10/2007

© 2007 Bradley Corporation P.O. Box 309, Menomonee Falls, WI 53052-0309 Phone: 1-800-BRADLEY Fax: 262-253-4161 www.bradleycorp.com

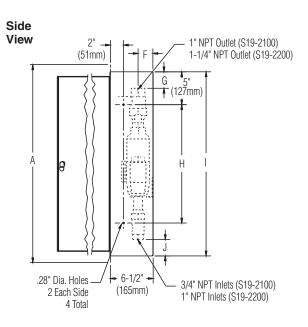


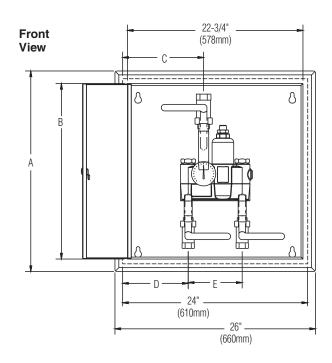
S19-2100 & S19-2200

Emergency Fixture Thermostatic Mixing Valves

Dimensions — Recessed Inches (mm)

Model	Α	В	C	D	E	F	G	Н	I	J
\$19-2100	26 (660)	22-3/4 (578)	10-1/2 (267)	8-1/2 (216)	7 (178)	2 (51)	2 (51)	14 (356)	24 (610)	2 (51)
S19-2200	30 (762)	26-3/4 (679)	10-3/16 (259)	7-5/8 (194)	8-3/4 (222)	2-1/4 (57)	2-1/2 (64)	18 (457)	28 (711)	2-1/2 (64)





Consult local and national codes: conformity and compliance to local and national codes is the responsibility of the installer.