# **SPEAKMAN®**

## **SENSORFLO®**

#### S-9412



#### **S-9422**



### **AC Powered Lavatory Faucet with Above-Counter** Mixer &

#### **GENERAL SPECIFICATION**

Polished chrome plated. Brass housing and brass spout. Solenoid with built-in filter. UL/CSA approved transformer 120 VAC to 12 VDC with waterproof connectors. 120-second time out feature. Water conserving vandal-resistant flow control reduces flow to 2.2 gpm/8.4 lpm. To Meet existing ASME A112.18.1/CSA B125.1 standard.

NOTE: Stainless steel flexible supply hose(s), 3/8" compression, to supply stop(s) not included, see options below.

#### □ S-9412

Gooseneck faucet with 4" deck plate.

#### **□ S-9422**

Gooseneck faucet with 8" deck plate.

#### **OPTIONS**

SUFFIX	DESCRIPTION
□ ADA	ADA handle
	0.5 gpm flow control, vandal-resistant
☐ GB	1.5 gpm flow control, vandal-resistant
□ HS	Two (2) stainless steel flexible supply hoses to supply stops
□ LF	2.2 gpm laminar flow control outlet
□ LT	Less transformer
	Under counter thermostatic mixing valve

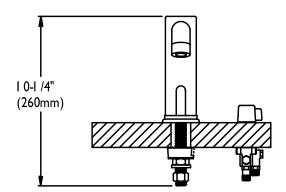
This space for Architect/Engineer approval.

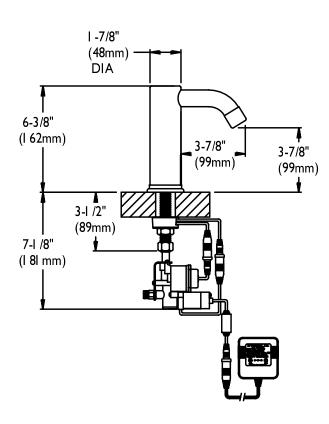




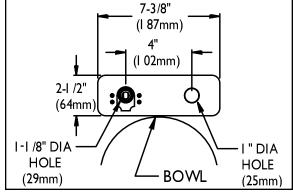
# **SPEAKMAN®**

## Rough-Ins





### S-9412 7-3/8" (I 87mm)



#### S-9422

