SPEAKMAN®

SENSORFLO®



Battery Powered Lavatory Faucet &

GENERAL SPECIFICATION

Polished chrome plated solid brass spout. Solenoid with built-in filter. Two 3-volt DC lithium batteries. Battery module with waterproof connectors. Low battery warning light. 120-second time out feature. Water conserving vandal-resistant flow control reduces flow to 2.2 gpm/8.4 lpm. To meet existing ASME A112.18.1/CSA B125.1 standard.

NOTE: stainless steel flexible supply hose(s), 3/8" compression, to supply stop(s) not included, see options below.

□ S-9700

Single basin gooseneck faucet.

□ S-9701

Single basin gooseneck faucet, under counter mechanical mixer with built-in backflow check valves.

☐ S-9710

Gooseneck faucet with 4" deck plate.

□ S-9711

Gooseneck faucet with 4" deck plate, under counter mechanical mixer with built-in backflow check valves.

□ S-9720

Gooseneck faucet with 8" deck plate.

□ S-9721

Gooseneck faucet with 8" deck plate, under counter mechanical mixer with built-in backflow check valves.

OPTIONS

SUFFIX	DESCRIPTION
□ВО	0.5 gpm flow control, vandal-resistant
☐ GB	1.5 gpm flow control, vandal-resistant
□ HS	Two (2) stainless steel flexible supply hoses
	to supply stops
☐ HTS	One (1) stainless steel hose for tempered water
	systems (S-9700, S-9710, & S-9720 only)
□ LF	2.2 gpm laminar flow control outlet
☐ TMV	Under counter thermostatic mixing valve
	(S-9700, S-9710, & S-9720 only)

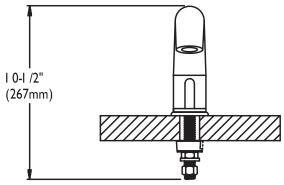
This space for Architect/Engineer approval.





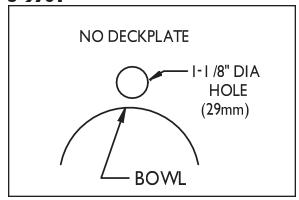
SPEAKMAN®

Rough-Ins

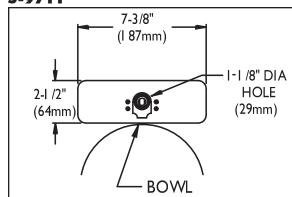


6-5/8" 1 -7/8" 4-5/8" (I 68mm) 3-3/4" (48mm) (II 8mm) (95mm) DIA 3-1 /2" (89mm) 7-1 /8" (I 8I mm) UNDERCOUNTER MIXER (S-970I, S-97II, S-972I Only)

S-9700 S-9701



S-9710 S-9711



S-9720 S-9721

